XHDT.

32 SERIES AIRBEAM® SHELTER

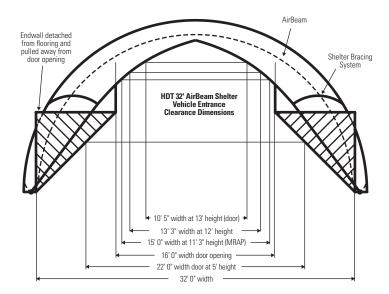
A Large, Clear-Span Multi-Function Shelter

The evolution of the US Army's Premier Base Camp, Force Provider, has led HDT to develop the next generation rapidly deploying, modular, large-span shelters.

HDT's 32 Series AirBeam shelter is suited to a variety of applications:

- Command and Control: With an integrated liner that provides a clean workspace, the 32 Series AirBeam shelter lends itself well to large scale C2 operations. The liner includes a preinstalled floor, electrical wiring harness, and air distribution plenum, contributing to a quick and easy deployment. The clear span shelter optimizes floor space and provides maximum obstacle-free operator workspace, and the shelter is equipped with six doors for maximum modularity.
- Maintenance: HDT's 32 Series AirBeam shelter has an internal height of 15 ft. (4.6 m) making the structure an ideal solution for vehicle/equipment maintenance. HDT's 32 Series maintenance enclosure is a rapidly deploying, highly durable facility that is capable of accommodating the largest wheel and track vehicles. The inherent modularity allows for simple complexing to provide additional clean-room workspace or tool storage.

 UAV Hangar: The rapidly deploying clear span that the 32 Series AirBeam shelter provides is ideal for UAV hangar applications. HDT's modular approach allows the Ground Control Station to be connected to the hangar / storage facility or used in a remote location. HDT's shelter systems provide environmental protection for a range of UAV platforms.



32 SERIES AIRBEAM® SHELTER

A Large, Clear-Span Multi-Function Shelter

Ordering information	3236 Type A ¹ with Liner	3236 Type A ¹ without Liner	3236 Type B ² with Liner	3236 Type B ² without Liner	3236 Type C³ with Liner	3236 Type C ³ without Liner
HDT Part Number						
Olive Drab	V00-011-667-121	V00-011-667-120	V00-011-668-121	V00-011-668-120	V00-011-669-121	V00-011-669-120
Tan	V00-011-667-131	V00-011-667-130	V00-011-668-131	V00-011-668-130	V00-011-669-131	V00-011-669-130
Interior dimensions						
Body floor space	36' x 31.5' 10.97 x 9.6 m					
End wall floor space	10.5' x 31' 3.2 x 9.4 m					
Total useable area	1422 ft ² 132 m ²	1422 ft ² 132 m ²	1278 ft ² 119 m ²	1278 ft ² 119 m ²	1134 ft ² 105 m ²	1134 ft ² 105 m ²
Package Dimensions	87" x 54" x 48" 221 x 137 x 122 cm	87" x 54" x 48" 221 x 137 x 122 cm	87" x 54" x 48" 221 x 137 x 122 cm	87" x 54" x 48" 221 x 137 x 122 cm	87" x 54" x 48" 221 x 137 x 122 cm	87" x 54" x 48" 221 x 137 x 122 cm
Weight						
Package 1	1580 lbs 716.7 kg	1325 lbs 601 kg	1555 lbs 705.3 kg	1300 lbs 589.7 kg	1530 lbs 694 kg	1275 lbs 578.3 kg
Package 2 ⁴	320 lbs 145.1 kg	320 lbs 145.1 kg	615 lbs 279 kg	615 lbs 279 kg	480 lbs 217.7 kg	480 lbs 217.7 kg
Total Pkg	1900 lbs 861.8 kg	1645 lbs 746.2 kg	2170 lbs 984.3 kg	1915 lbs 868.6 kg	2010 lbs 911.7 kg	1755 lbs 796.1 kg
Set-Up						
Time	30 – 40 minutes					
Personnel	6 each					

Products, product specifications and data are subject to change without notice to improve reliability, function, and/or design. Please contact Customer Service at 800.969.8527 for the most up-to-date product information.

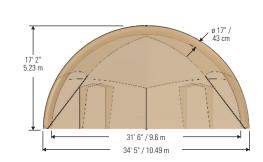
¹ Two (2) tapered end walls with doors

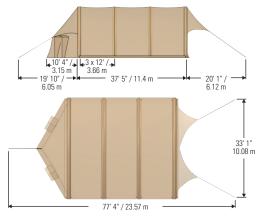
² One (1) tapered end wall with doors, one (1) end wall with maintenance door

³ Two (2) end walls with maintenance doors

⁴ Includes stake kits and stake plates

Air compressor and deployment handling equipment are available.





HDT Expeditionary Systems, Inc.

30500 Aurora Road, Suite 100, Solon, OH 44139 USA P 800.969.8527 / 216.HDT.6111 / sales@hdtglobal.com NON-EXPORT CONTROLLED INFORMATION Revision 10 07-24 01-02-01-0016